

E-INVOICE GUIDELINE INLAND REVENUE BOARD OF MALAYSIA

(DATE OF PUBLICATION: 29 SEPTEMBER 2023)

TABLE OF CONTENT

SUMMARY OF CHANGES	3
ABBREVIATION	5
LIST OF TABLES	6
LIST OF FIGURES	7
ABOUT THE GUIDELINE	8
1.0 INTRODUCTION	g
1.1 About e-Invoice	g
1.2 Benefits of Adopting e-Invoice	10
1.3 Transaction Types	11
1.4 Scenarios and Types of e-Invoices	12
1.5 e-Invoice Implementation Timeline	13
1.6 Exemptions from implementing e-Invoice	16
2.0 GETTING READY FOR E-INVOICE	19
2.1 e-Invoice Overview Workflow	19
2.2 e-Invoice Model	19
2.3 e-Invoice model via Mylnvois Portal	21
2.3.1 Pre-Submission – e-Invoice Submission Requirements	22
2.3.2 Step 1 – Creation and Submission	23
2.3.3 Step 2 – e-Invoice Validation	24
2.3.4 Step 3 – Notification	25
2.3.5 Step 4 – Sharing of e-Invoice	25
2.3.6 Step 5, 6 and 7 – Rejection or Cancellation	26
2.3.7 Step 8 – Storing e-Invoices	29

2.3.8 Step 9 – Reporting and Dashboard Services for Taxpayers	29
2.4 e-Invoice model via API	30
2.4.1 Pre-Submission – e-Invoice Submission Requirements	32
2.4.2 Step 1 – Submission	33
2.4.3 Step 2 – e-Invoice Validation	34
2.4.4 Step 3 – Notification	36
2.4.5 Step 4 – Sharing of e-Invoice	37
2.4.6 Step 5, 6 and 7 – Rejection and Cancellation	37
2.4.7 Step 8 – Storing e-Invoices	40
2.4.8 Step 9 – Reporting and Dashboards Services for Taxpayer	40
2.4.9 Software Development Kit	41
3.0 DATA SECURITY AND PRIVACY MONITORING BY IRBM	44
4.0 ASSESSING READINESS OF E-INVOICE	45
APPENDIX 1 – LIST OF REQUIRED FIELDS FOR E-INVOICE	46
APPENDIX 2 – LIST OF MANDATORY AND OPTIONAL FIELDS UNDER ANN TO THE E-INVOICE	
GLOSSARY	55

SUMMARY OF CHANGES

This e-Invoice Guideline (Version 2.0) replaces the e-Invoice Guideline (Version 1.0) issued on 21 July 2023. The key changes made to this Guideline are summarised in the table below:

Paragraph in	Changes In This Guideline (Version 2.0)		
e-Invoice Guideline (Version 1.0)	Paragraph Item		Reference
-	1.5	New	Clarification
-	1.6	New	Clarification
2.2	2.2	Rephrased key feature of API	Clarification
2.2	2.2	New figure	Editorial changes
2.3	2.3	New figure	Editorial changes
2.3.2	2.3.2	New figure	Editorial changes
2.3.3	2.3.3	New figure	Editorial changes
2.3.3	2.3.3	2.3.3 Addition on timing of validation	
2.3.3	2.3.3	2.3.3 Addition on validated e-Invoice	
2.3.5	2.3.5	2.3.5 New figure	
2.3.6	2.3.6	Addition of 1 (d) and 1 (e)	Clarification
2.4	2.4 Addition on method of transmission of e-Invoice via API		Clarification
2.4	2.4	New figure	Editorial changes
2.4.2	2.4.2	New figure	Editorial changes
2.4.3	2.4.3	New figure	Editorial changes
2.4.3	2.4.3	Addition on validated e-Invoice	Clarification

Paragraph in	Changes In This Guideline (Version 2.0)		
e-Invoice Guideline (Version 1.0)		Item	Reference
2.4.3	2.4.3 Addition on timing of validation		Clarification
2.4.5	2.4.5	2.4.5 New figure Editoria	
2.4.6	2.4.6 Addition of 1 (d) and 1 (e) Clarifi		Clarification
2.4.9	2.4.9 Rephrased on Software Development Kit (SDK)		Clarification
Appendix 1	Appendix 1	Update to data field requirement	Editorial change
Appendix 2	Appendix 2	Update to data field requirement	Editorial change

ABBREVIATION

No.	Term	Definition	
1.	API	Application Programming Interface	
2.	B2B	Business-to-Business	
3.	B2C	Business-to-Consumer	
4.	B2G	Business-to-Government	
5.	CLBG	Company Limited by Guarantee	
6.	CTC	Continuous Transaction Controls	
7.	ERP	Enterprise Resource Planning	
8.	FAQ	Frequently Asked Question	
9.	FTA	Free Trade Agreement	
10.	IRBM	Inland Revenue Board of Malaysia	
11.	ITA 1967	Income Tax Act 1967	
12.	JSON	JavaScript Object Notation	
13.	LLP	Limited Liability Partnership	
14.	MSIC	Malaysia Standard Industrial Classification	
15.	MSME	Micro, Small and Medium-sized Enterprises	
16.	SDK	Software Development Kit	
17.	SIT	System Integration Testing	
18.	SST	Sales Tax and Service Tax	
19.	TIN	Tax Identification Number	
20.	XML	Extensible Markup Language	
21.	XSD	XML Schema Definition	

LIST OF TABLES

Table 1.1 – Targeted taxpayers for each implementation target date	14
Table 2.1 – Type of Mechanism and Key Features	20
Table 2.2 – Digital Certificate	33
Table 2.3 – List of validation types	35
Table 2.4 – List of Testing Environments	42
Table 2.5 – List of upcoming information in SDK documents	43
Appendix Table 1 – List of data fields required to issue an e-Invoice	52
Appendix Table 2 – List of mandatory and optional fields under Annexure	54
Glossary Table 1	58

LIST OF FIGURES

Figure 2.1 – Typical workflow of e-Invoice in Malaysia	19
Figure 2.2 – Overall e-Invoice workflow via MyInvois Portal and/or API	21
Figure 2.3 – e-Invoice workflow via MyInvois Portal	22
Figure 2.4 – e-Invoice creation and submission workflow (MyInvois Portal)	24
Figure 2.5 – e-Invoice validation workflow (MyInvois Portal)	24
Figure 2.6 – e-Invoice notification workflow (MyInvois Portal)	25
Figure 2.7 – Sharing of e-Invoice workflow (MyInvois Portal)	26
Figure 2.8 – e-Invoice rejection and cancellation workflow (MyInvois Portal)	28
Figure 2.9 – Storing of e-Invoice workflow (MyInvois Portal)	29
Figure 2.10 – Reporting & Dashboards workflow (MyInvois Portal)	30
Figure 2.11 – e-Invoice model workflow via API	32
Figure 2.12 – e-Invoice submission workflow (API)	33
Figure 2.13 – e-Invoice validation workflow (API)	34
Figure 2.14 – e-Invoice notification workflow (API)	36
Figure 2.15 – Sharing of e-Invoice workflow (API)	37
Figure 2.16 – e-Invoice rejection and cancellation workflow (API)	39
Figure 2.17 – Storing of e-Invoice workflow (API)	40
Figure 2.18 – Reporting and Dashboards workflow (API)	41

ABOUT THE GUIDELINE

This Guideline addresses the scope of implementation of the e-Invoice, which covers:

- The simplified e-Invoice concepts by presenting them in a clear and accessible manner for taxpayers to easily understand and implement.
- Step-by-step guidance on key aspects of e-Invoice, including implementation, compliance, and recordkeeping, to ensure taxpayers can follow a structured approach in meeting their obligations.
- Practical examples to illustrate real-life scenarios, demonstrating how e-Invoice requirements can be applied in different business contexts.
- Guidance to assist taxpayers in assessing their readiness for e-Invoice implementation and monitor compliance.
- Common questions and concerns that taxpayers may have regarding e-Invoice, offering clear explanations and solutions to common challenges. Additional guidance may be issued periodically on certain issues or industry matters. In addition, additional support documentation such as Software Development Kit (SDK), training materials and assistance from Inland Revenue Board of Malaysia (IRBM) to further aid stakeholders in understanding and implementing e-Invoice will be made available.

1.0 INTRODUCTION

To support the growth of the digital economy, the Government intends to implement e-Invoice in stages in an effort to enhance the efficiency of Malaysia's tax administration management. It is in line with the Twelfth Malaysia Plan, where the focus is on strengthening the digital services infrastructure and digitalising the tax administration.

The e-Invoice will enable real-time or near real-time validation and storage of transactions, catering to Business-to-Business (B2B), Business-to-Consumer (B2C) and Business-to-Government (B2G) transactions.

1.1 About e-Invoice

An e-Invoice is a digital representation of a transaction between a supplier and a buyer. e-Invoice replaces paper or electronic documents such as invoices, credit notes, and debit notes.

An e-Invoice contains the same essential information as traditional document, for example, supplier's and buyer's details, item description, quantity, price excluding tax, tax, and total amount, which records transaction data for daily business operations.

Figure 1.1 explains what an e-Invoice is and what an e-Invoice is not:

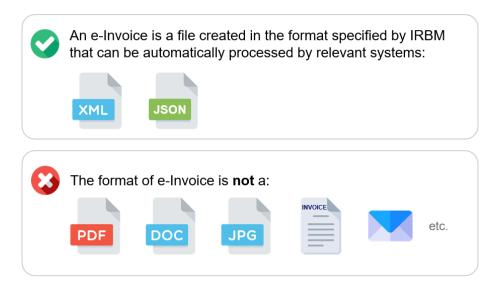


Figure 1.1 – What an e-Invoice is and what an e-Invoice is not

1.2 Benefits of Adopting e-Invoice

The implementation of e-Invoice not only provides seamless experience to taxpayers, but also improves business efficiency and increases tax compliance. Overall benefits include:

- Unified invoicing process through the streamlining of transaction document creation, and submission of data electronically to IRBM. The automation of data entry for transactions reduces manual efforts and human errors;
- 2. Facilitate tax return filing through seamless system integration for efficient and accurate tax reporting;
- For larger businesses, the adoption of e-Invoice enables the streamlining of operations, resulting enhanced efficiency and significant time as well as cost savings through automated processes, seamless data integration, and improved invoice management; and
- 4. For micro, small and medium-sized enterprises (MSMEs), the phased implementation offers a progressive and manageable transition to e-Invoice, allowing MSMEs to align their financial reporting and processes to be digitalised with industry standards, ensuring that MSMEs to adapt over a longer period and mitigating potential disruptions.

1.3 Transaction Types

e-Invoice covers typical transaction types such as B2B, B2C, and B2G. For B2G transactions, the e-Invoice flow will be similar to B2B.

e-Invoice applies to all taxpayers undertaking commercial activities in Malaysia. This includes businesses engaged in the provision of goods and services and certain non-business transactions between individuals.

All individuals and legal entities are required to comply with e-Invoice requirement, including:

- 1. Association;
- 2. Body of persons;
- 3. Branch;
- 4. Business trust;
- 5. Co-operative societies;
- 6. Corporations;
- 7. Limited liability partnership;
- 8. Partnership;
- 9. Property trust fund;
- 10. Property trust;
- 11. Real estate investment trust;
- 12. Representative office and regional office;
- 13. Trust body; and
- 14. Unit trust.

In relation to certain B2C transactions where e-Invoices are not required by the end consumers to support the said transactions for tax purposes, Suppliers will be allowed to issue a normal receipt or invoice in accordance with the current practices adopted by Suppliers. After a certain period or timeframe, Suppliers would be required to aggregate the normal receipts or invoices issued to end consumers and issue a consolidated e-Invoice to support the transactions made with end consumers.

1.4 Scenarios and Types of e-Invoices

The e-Invoice model ensures a comprehensive and standardised approach to generation, transmission, and recordkeeping of transaction documents. Transactions that fall under e-Invoice implementation are driven by the following scenarios and invoice types.

Scenarios requiring e-Invoice to be issued:

- Proof of Income: This document is issued whenever a sale or other transaction is made to recognise income of taxpayers; and
- 2. Proof of Expense: This type of document covers purchases made or other spending by taxpayers. It also includes returns and discounts. It can also be used to correct or subtract an income receipt in terms of the amounts documented. In addition, there are certain circumstances where taxpayers would have to issue self-billed e-Invoice to document an expense such as foreign transactions. For example, if the taxpayer acquired goods and/or services from foreign supplier and received an invoice from the foreign supplier who does not use Malaysia's MyInvois System, the taxpayer would be required to issue a self-billed e-Invoice to document the expense.

Types of e-Invoices to be issued:

- Invoice: A commercial document that itemises and records a transaction between a Supplier and Buyer, including issuance of self-billed e-Invoice to document an expense.
- 2. Credit Note: A credit note is issued by Suppliers to correct errors, apply discounts, or account for returns in a previously issued e-Invoice with the purpose of reducing the value of the original e-Invoice. This is used in situations where the reduction of the original e-Invoice does not involve return of monies to the Buyer;

- 3. **Debit Note:** A debit note is issued to indicate additional charges on a previously issued e-Invoice; and
- 4. **Refund:** A refund e-Invoice is a document issued by a Supplier to confirm the refund of the Buyer's payment. This is used in situations where there is a return of monies to the Buyer.

Further details on the types of e-Invoices to be issued are outlined in the Glossary section.

Example 1:

Mr. Jamal (Supplier) made a sale of 200 office chairs to Greenz Sdn. Bhd. (Buyer) and had issued an e-Invoice for the transaction. Greenz Sdn. Bhd. Paid RM2,000 for the 200 chairs (at RM10 per chair). However, 8 units of the office chairs received by Greenz Sdn. Bhd. were faulty and had been returned. Mr. Jamal issued a refund e-Invoice of RM80 (i.e., RM10 X 8 faulty chairs) to document the refunded amount.

1.5 e-Invoice Implementation Timeline

e-Invoice will be implemented in phases to ensure smooth transition. The roll-out of e-Invoice has been planned with careful consideration, taking into account the turnover or revenue thresholds, to provide businesses with sufficient time to adapt.

Below is the mandatory e-Invoice implementation timeline:

No.	Targeted Taxpayers	Implementation Date
1.	Taxpayers with an annual turnover or	1 June 2024
	revenue of more than RM100 million	
2.	Taxpayers with an annual turnover or	1 January 2025
	revenue of more than RM50 million and	
	up to RM100 million	
3.	Taxpayers with an annual turnover or	1 January 2026
	revenue of more than RM25 million and	
	up to RM50 million	
4.	All other taxpayers	1 January 2027

Table 1.1 – Targeted taxpayers for each implementation target date

The annual turnover or revenue for the implementation of e-Invoice will be determined based on the following:

- Taxpayers with audited financial statements: Based on annual turnover or revenue stated in the statement of comprehensive income in the audited financial statements for financial year 2022.
- 2. Taxpayers without audited financial statements: Based on annual revenue reported in the tax return for year of assessment 2022.
- 3. In the event of a change of accounting year end for financial year 2022, the taxpayer's turnover or revenue will be pro-rated to a 12-month period for purposes of determining the e-Invoice implementation date.

Kindly note that for the purposes of the above determination, the annual turnover or revenue will be based on 2022's audited financial statements or tax return, as the case may be. Once the taxpayer's e-Invoice implementation timeline has been determined, any changes to the taxpayer's annual turnover or revenue in subsequent years will not change the taxpayer's obligations to implement e-Invoice based on the above-mentioned implementation timeline.

For clarity, the compliance obligation is from the issuance of e-Invoice perspective. In other words, taxpayers who are within the annual turnover or revenue threshold as mentioned in Table 1.1 are required to issue and submit e-Invoice for IRBM's validation according to the implementation timeline.

Any invoice created and issued on or after the implementation date would be required to be an e-Invoice. Invoices issued prior to e-Invoice implementation date applicable to the taxpayers are not required to be converted into e-Invoice.

During the transitional period, all taxpayers will be allowed to provide either normal bill / receipt / invoice (as per current business practice) or validated e-Invoice to substantiate a transaction until full implementation has been in place.

Nonetheless, taxpayers can opt to voluntarily participate in the implementation of e-Invoice at an earlier date, regardless of their annual turnover or revenue.

For new businesses or operations commencing from the year 2023 onwards, the e-Invoice implementation date is 1 January 2027 and further guidance will be provided in due course.

Notifications will also be sent to taxpayers that are mandated to adopt e-Invoice, in phases.

Example 2

Company AZY changes the close of its accounting period from 30 June to 31 December. The original accounting period for financial year (FY) 2022 is from 1.7.2021 until 30.06.2022. The new accounting period after the change for FY2022 is from 1.7.2021 until 31.12.2022 (18 months). Based on the FY2022 audited accounts for 18 months, its annual turnover is RM60 million. The 12-month average turnover of Company AZY for FY2022 is RM40 million (RM60 million / 18 months x 12 months) and confirmation on the mandatory e-Invoice implementation date for Company AZY is 1 January 2026.

1.6 Exemptions from implementing e-Invoice

- 1.6.1 For the purposes of e-Invoice, the following persons are currently exempted from issuing e-Invoice (including issuance of self-billed e-Invoice):
 - (a) Ruler and Ruling Chief 1
 - (b) Former Ruler and Ruling Chief ²
 - (c) Consort of a Ruler of a State having the title of Raja Perempuan, Sultanah, Tengku Ampuan, Raja Permaisuri, Tengku Permaisuri or Permaisuri
 - (d) Consort of a Former Ruler of a State previously having the title of Raja Perempuan, Sultanah, Tengku Ampuan, Raja Permaisuri, Tengku Permaisuri or Permaisuri
 - (e) Government
 - (f) State government and state authority

² As defined in Section 76 of the Income Tax Act 1967 (excluding a former Governor or Yang di-Pertua Negara of a State)

¹ As defined in Section 76 of the Income Tax Act 1967

- (g) Government authority
- (h) Local authority
- (i) Statutory authority and statutory body
- (j) Facilities provided by the above government, authority or body (e.g., hospital, clinic, multipurpose hall, etc.)
- (k) Consular offices and diplomatic officers, consular officers and consular employees
- 1.6.2 Hence, the above-mentioned persons are not required to issue an e-Invoice (including self-billed e-Invoice). For tax purposes, the receipts / bills / invoices issued by the above-mentioned purposes would be used as proof of expense.
- 1.6.3 For clarity, Suppliers who provide goods or services to the persons listed in Section 1.6.1 above are required to issue e-Invoice, in accordance with the implementation timeline in Section 1.5.
- 1.6.4 However, in relation to transactions with persons in Section 1.6.1 (a), (b),(c), (d) and (k) above, Suppliers are allowed to replace the Buyer's details with the information stated in Table 3.3 of the e-Invoice Specific Guideline.
- 1.6.5 The exemption in Section 1.6.1 will only be applicable to said persons. Any entities (e.g., companies, limited liability partnership, etc.) owned by the above-mentioned persons would still be required to implement e-Invoice, in accordance with the e-Invoice implementation timeline in Section 1.5.
- 1.6.6 Notwithstanding the exemption, the above-mentioned persons are welcomed to implement e-Invoice, supporting the Government's digital initiative.

- 1.6.7 The IRBM acknowledged there are various challenges in issuing e-Invoices for certain types of income or expense. To ease the adoption of e-Invoice, an e-Invoice (including self-billed e-Invoice) is not required for the following types of income or expense:
 - (a) Employment income
 - (b) Pension
 - (c) Alimony
 - (d) Distribution of dividend in specific circumstances (Refer to Section 11 of e-Invoice Specific Guideline for more details)
 - (e) Zakat
 - (f) Scholarship
- 1.6.8 The exemptions mentioned in Section 1.6.1 and 1.6.7 will be reviewed and updated from time to time.

2.0 GETTING READY FOR E-INVOICE

2.1 e-Invoice Overview Workflow

Figure 2.1 demonstrates an overview of the e-Invoice workflow from the point a sale is made or transaction undertaken, and an e-Invoice is issued by the supplier via MyInvois Portal or API, up to the point of storing validated e-Invoices on IRBM's database for taxpayers to view their respective historical e-Invoices.

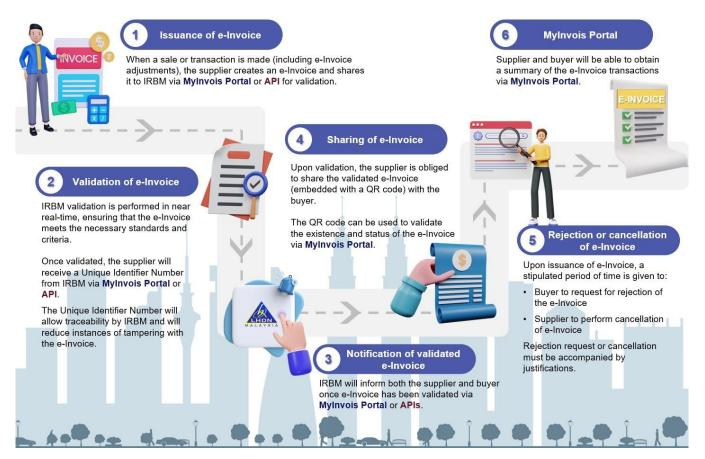


Figure 2.1 - Typical workflow of e-Invoice in Malaysia

2.2 e-Invoice Model

To facilitate taxpayers' transition to e-Invoice, IRBM has developed two (2) distinct e-Invoice transmission mechanisms:

- a. A portal (Mylnvois Portal) hosted by IRBM; and
- b. Application Programming Interface (API).

Taxpayers can select the most suitable mechanism to transmit e-Invoice to IRBM, based on their specific needs and business requirements. To assist taxpayers in making an informed decision, Table 2.1 outlines the key features of and considerations for each option.

No.	Mechanism		Key Features		Considerations
1.	MyInvois	-	Enables individual		Accessible to all
	Portal		generation through a		taxpayers
	(Refer to		comprehensive form and	-	Businesses that
	Section 2.3		the option for batch		need to issue
	for more		generation through		e-Invoice but API
	details)		spreadsheet upload for		connection is
			processing multiple		unavailable
			transactions		
2.	API	-	Enables businesses to	-	Requires upfront
	(Refer to		conveniently transmit		investment in
	Section 2.4		high-volume of		technology and
	for more		transactions		adjustments to
	details)	-	Methods to transmit		existing systems.
			e-Invoice via API include:		API connection may
			(i) Direct integration of		be made directly to
			taxpayers' Enterprise		IRBM or through
			Resource Planning		intermediary
			(ERP) system with		technology
			MyInvois System		providers
			(ii) Through Peppol	-	Ideal for large
			service providers		taxpayers or
			(iii) Through non-Peppol		businesses with
			technology providers		substantial
					transaction volume

Table 2.1 - Types of Mechanism

Figure 2.2 provides an overview of the e-Invoice workflow via MyInvois Portal and/or API.

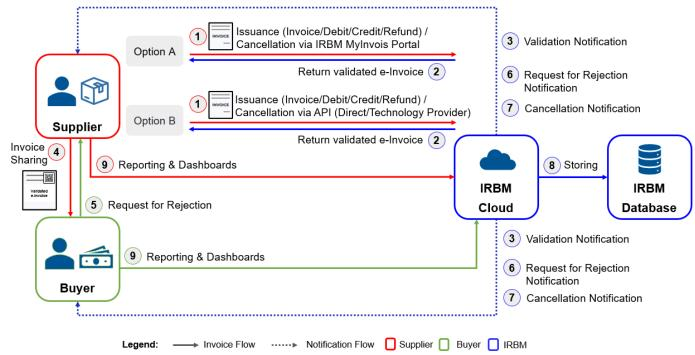


Figure 2.2 – Overall e-Invoice workflow via MyInvois Portal and/or API

Please refer to the relevant sections to gain a thorough understanding of the respective e-Invoice process.

2.3 e-Invoice model via Mylnvois Portal

MyInvois Portal contains all the functionalities required for taxpayers (Supplier) to perform e-Invoice actions (i.e., generate, submit, view, cancel or reject invoice, etc.) and is specifically designed for the following purposes:

- Allows all taxpayers to view and search for their respective e-Invoices; and
- Provides a platform to taxpayers who are not able to issue an e-Invoice on their own system.

Taxpayers are required to login to MyTax Portal to utilise MyInvois Portal to perform their e-Invoice obligations in accordance with the rules and requirements outlined by IRBM.

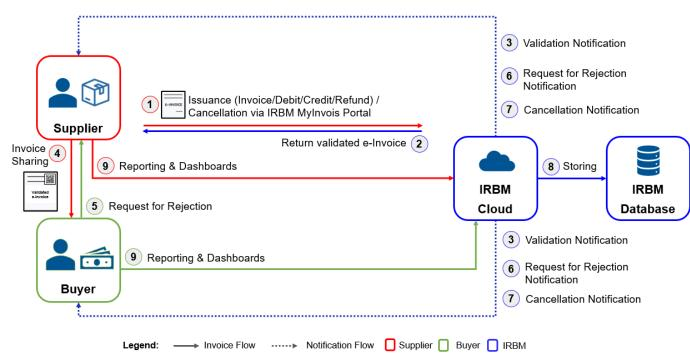


Figure 2.3 showcases the e-Invoice model through the usage of MyInvois Portal.

Figure 2.3 – e-Invoice workflow via Mylnvois Portal

In the following section, each step in the Figure 2.3 of the e-Invoice model workflow via MyInvois Portal will be elaborated to provide a comprehensive understanding of its significance, function, and relationship to other steps.

2.3.1 Pre-Submission – e-Invoice Submission Requirements

2.3.1.1 Provision and Digital Certificate

A Digital Certificate is a document (i.e., .cer or .pfx) that serves as a taxpayer identifier for online transactions and communications. It serves as an essential tool for signing purposes, offering a secure mechanism that guarantees the reliability and trustworthiness of the signed content. A digital certificate will be issued based on the taxpayer's Tax Identification Number (TIN) and additional taxpayers' information. The Digital Certificate will be issued by IRBM and will ensure the non-repudiation of e-Invoice while ensuring the integrity and authenticity of the e-Invoice.

The Digital Certificate will have a validity period of three (3) years.

2.3.1.2 How to Retrieve and Verify TIN

To facilitate the retrieval and verification of TIN for taxpayers, there are two (2) primary avenues available:

- Utilise the MyTax Portal which allows businesses to conveniently check their TIN;
- 2. In the event that a TIN cannot be retrieved through this channel, taxpayers can use the <u>e-Daftar</u> platform to initiate registration and obtain their respective TIN via the steps below:
 - a. Log in to MyTax Portal
 - b. Choose the e-Daftar option
 - c. Fill in the required fields (e.g., type of taxpayer, e-mail and phone number / mobile number)
 - d. Click "Search" to register taxpayer's TIN

2.3.2 Step 1 – Creation and Submission

When a sale or transaction is concluded (including e-Invoice adjustments such as debit note, credit note and refund note), the Supplier creates an e-Invoice and submits it to IRBM via the MyInvois Portal for validation immediately.

Two (2) options are available:

- Individual Creation: Taxpayers can create e-Invoices individually by completing a form with all the required fields. The taxpayer logs in to the MyInvois Portal; or
- Batch Generation: Taxpayers can generate a certain amount of e-Invoices in batches by uploading a defined layout file to the portal, containing the necessary invoice information.



Figure 2.4 – e-Invoice creation and submission workflow (MyInvois Portal)

2.3.3 Step 2 – e-Invoice Validation

Once validated (which is done in near real-time), the Supplier will receive a validated e-Invoice in PDF from IRBM via the MyInvois Portal. The validated e-Invoice will include, the IRBM Unique Identifier Number, date and time of validation, and validation link. The IRBM Unique Identifier Number will allow traceability by IRBM and will reduce instances of tampering with the e-Invoice.

If the e-Invoice is returned unvalidated, an error message will be displayed. The Supplier is required to correct the error and submit it for validation again once the errors have been corrected.



Figure 2.5 – e-Invoice validation workflow (MyInvois Portal)

2.3.4 Step 3 - Notification

Once the e-Invoice has been validated, IRBM will notify both the Supplier and Buyer via the MyInvois Portal. An e-mail will be sent for this notification. Notifications include invoice clearance and Buyer rejection requests.

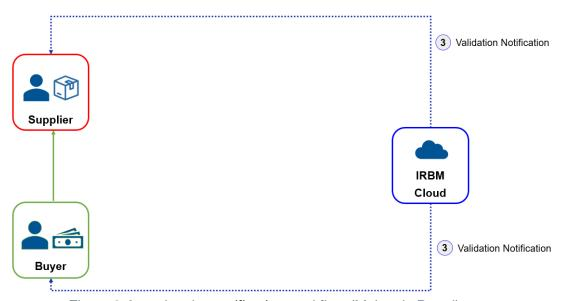


Figure 2.6 – e-Invoice notification workflow (MyInvois Portal)

2.3.5 Step 4 - Sharing of e-Invoice

Upon validation, the Supplier is obliged to share the validated e-Invoice (embedded with a QR code provided by IRBM) with the Buyer. The QR code can be used to validate the existence and status of the e-Invoice via the MyInvois Portal.

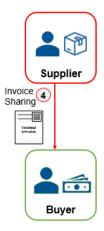


Figure 2.7 - Sharing of e-Invoice workflow (MyInvois Portal)

2.3.6 Step 5, 6 and 7 – Rejection or Cancellation

Once the e-Invoice has been validated by IRBM, Supplier and Buyer are allowed to cancel or reject the said e-Invoice, within a stipulated time.

- 1. Buyer to request rejection of the e-Invoice
 - a. If the e-Invoice contains errors, the Buyer is able to request a rejection of the e-Invoice within 72 hours from the time of validation via the MyInvois Portal.
 - b. The rejection request should specify the reason, which can include wrong invoice data in any field (e.g., SST number, business registration number, any business-related information, etc.).
 - c. Upon the Buyer initiating the rejection request, a notification will be sent to the Supplier.
 - d. If the Supplier is satisfied / agreeable to the reason provided, the Supplier would proceed to cancel the said e-Invoice within 72 hours from the time of validation.

- e. If the Supplier did not accept the request for rejection initiated by the Buyer (or did not proceed to cancel the said e-Invoice), no cancellation would be allowed after the 72 hours have elapsed. Any amendment thereon would require a new e-Invoice (e.g., credit note, debit note or refund note e-Invoice) to be issued.
- 2. Supplier to perform cancellation of e-Invoice
 - a. If the e-Invoice contains errors or was erroneously issued, the Supplier can cancel the e-Invoice within 72 hours from the time of the validation via MyInvois Portal.
 - b. Cancellation requests must also be accompanied by justifications.
 - c. Upon cancellation, a notification will be sent to the Buyer.

If the e-Invoice is not rejected or cancelled within 72 hours, no cancellation would be allowed. Any subsequent adjustments would have to be made by issuing a new e-Invoice (e.g., credit note, debit note or refund note e-Invoice) as per the process below:

- 1. The e-Invoice running number remains consistent from issuance to validation.
- Within a 72-hour timeframe, the Buyer has the option to request rejection of the e-Invoice, subject to the Supplier's approval. Simultaneously, the Supplier can initiate a cancellation if they agree or due to other errors.
- 3. After the 72-hour timeframe, the status of the e-Invoice will automatically change to "Valid", and any further amendments will require Debit/ Credit Note.
- 4. The cancellation process is similar as the issuance of e-Invoice.

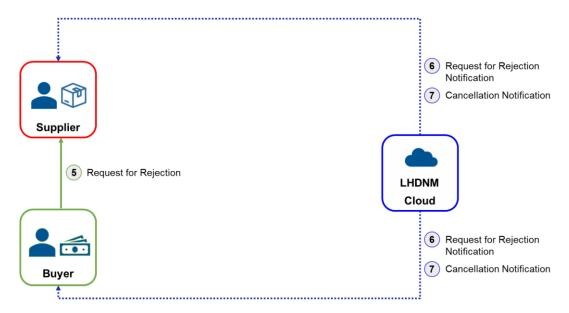


Figure 2.8 - e-Invoice rejection and cancellation workflow (MyInvois Portal)

Example 3 (using Mylnvois Portal, Step 1 to Step 7)

Stationery Hub Sdn. Bhd. (Supplier) is an MSME that supplies stationeries. Stationery Hub Sdn. Bhd. generates an e-Invoice for the sale of 50 stationery items, purchased by Mrs. Kim (Buyer), on the MyInvois Portal and submits the e-Invoice for validation. Upon validation by IRBM, both Stationery Hub Sdn. Bhd. and Mrs. Kim are notified. Mrs. Kim receives the validated e-Invoice from Stationery Hub Sdn. Bhd. Mrs. Kim is responsible to check the e-Invoice for accuracy and completeness (e.g., TIN, price, product quantity, etc). In the event the e-Invoice contains errors, Mrs. Kim is able to request a rejection of the e-Invoice via the MyInvois Portal within 72 hours from the time of validation.

2.3.7 Step 8 - Storing e-Invoices

All accepted and validated e-Invoices submitted via the MyInvois Portal will be stored in IRBM's database. Notwithstanding the storage of e-Invoice by IRBM, taxpayers are reminded to retain sufficient records and documentation in relation to the transaction.

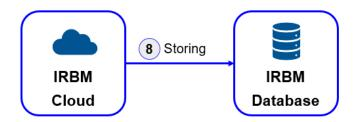


Figure 2.9 - Storing of e-Invoice workflow (MyInvois Portal)

2.3.8 Step 9 – Reporting and Dashboard Services for Taxpayers

Through the MyInvois Portal, both Supplier and Buyer will have the option to request and retrieve e-Invoice. MyInvois Portal provides essential invoice details such as the invoice date, amount, invoice status, and other relevant information submitted to IRBM, in the format of:

- 1. XML/JSON, either one-by-one or in package
- 2. Metadata
- 3. CSV report
- 4. Grid
- 5. PDF file

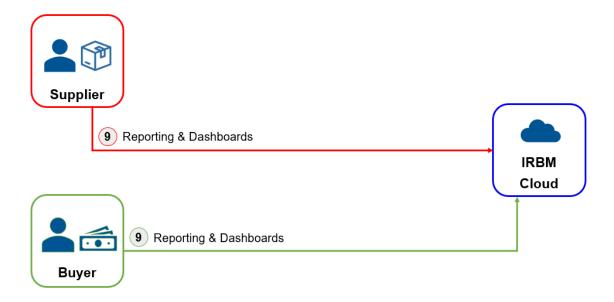


Figure 2.10 - Reporting & Dashboards workflow (MyInvois Portal)

For e-Invoices generated through MyInvois Portal, taxpayers would be able to request and retrieve the said e-Invoices via MyInvois Portal.

2.4 e-Invoice model via API

API allows taxpayers to submit e-Invoices directly to IRBM. Methods to transmit e-Invoice via API include:

- (i) Direct integration of taxpayers' ERP system with MyInvois System.
- (ii) Through Peppol service providers.
- (iii) Through non-Peppol technology providers.

Taxpayers would need to configure the API integration by setting up call-backs (specific taxpayers system addresses) and log into the available IRBM APIs via the Digital Certificate issued by IRBM (authentication mechanisms). The API configuration will be included in the SDK, which is expected to be issued in Q4 of 2023.

The e-Invoice structure has been specifically designed to cater to B2B, B2G and B2C transactions to ease e-Invoice procedures for businesses and individual taxpayers. The following formats will be available for transmission of e-Invoice:

- 1. Extensible Markup Language (XML): XML is defined as a simple text-based format for representing structured information. It is one of the most widely used formats for sharing field structured information today. The syntax rules for XML are strict. It will not process files that contain errors and error messages will be sent to inform that rectification is required. Almost all XML documents can be processed reliably by computer software.
- 2. JavaScript Object Notation (JSON): JSON is a lightweight text-based data interchange format that is simpler to read and write as compared to XML. Though it is derived from a subset of JavaScript, it is language independent. Therefore, the code for generating and parsing JSON data can be written in any other programming language.

There are 51 data fields that are required to issue an e-Invoice. These fields are grouped into nine (9) categories:

- 1. Address
- 2. Business Details
- 3. Contact Number
- 4. Invoice Details
- 5. Parties
- 6. Party Details
- 7. Payment Info
- 8. Products / Services
- 9. Unique ID Number

In addition, for specific circumstances, an annex will be required to be submitted as part of the e-Invoice to IRBM.

For the list of data fields, refer to the Appendix 1

The summary of the e-Invoice model flow via API is diagrammatically depicted in Figure 2.11.

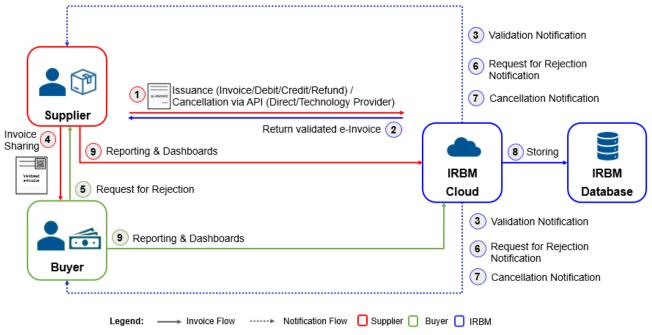


Figure 2.11 - e-Invoice model workflow via API

2.4.1 Pre-Submission – e-Invoice Submission Requirements

2.4.1.1 Digital Certificate

Digital Certificates will be issued to taxpayers to enable them to attach digital signatures to e-Invoices. The digital signature will verify that the submitted e-Invoice originates from a specific taxpayer. The hashed value of the digital signature will be part of the e-Invoice API submission request body.

No.	API List Example	API Description
1.	Login	API to generate access token for the taxpayer or technology provider system (access control) based on the Digital Certificate

Table 2.2 - Digital Certificate

2.4.1.2 e-Invoice Preparation

Taxpayers need to configure their systems or engage a technology provider to assist them in generating e-Invoices in the required XML or JSON format with mandatory and optional fields in accordance with the defined structure. A key component of the e-Invoice is the TIN, which should be pre-validated by the issuer to ensure e-Invoice clearance and accuracy.

2.4.2 Step 1 - Submission

When a sale or transaction is concluded (including e-Invoice adjustments), the Supplier or technology provider creates an e-Invoice in accordance with the defined structure (i.e., XML or JSON) and submits it to IRBM via API for validation immediately.



Figure 2.12 - e-Invoice submission workflow (API)

2.4.3 Step 2 – e-Invoice Validation

Once validated by the MyInvois System (which is done in near real-time), the Supplier or technology provider (if Supplier utilises a technology provider) will receive a validated e-Invoice with the following information: (a) the IRBM Unique Identifier Number from IRBM; (b) date and time of validation and (c) validation link via API. The IRBM Unique Identifier Number will allow traceability by IRBM and will reduce instances of tampering with the e-Invoice. Figure 2.13 is an example of the validation that will be executed by IRBM as reference.

If errors are detected during validation, an error message will be shown, and a validation e-Invoice will be provided upon successful validation.



Figure 2.13 - e-Invoice validation workflow (API)

For detailed validation criteria for each field, refer to the validation table 2.3.

No.	Area	Validation Type	Description
1.	Format	Synchronous	The document submitted matches the current version structure
2.	Core fields	Synchronous	To check whether the document contains mandatory and essential data fields

No.	Area	Validation Type	Description
3.	Signature	Synchronous	To validate signature(s) in the submitted document
4.	Secondary fields	Synchronous	To check fields values (i.e., presence, arithmetic, or pattern)
5.	TIN	Synchronous	To check if TINs assigned to respective supplier and buyer are accurate
6.	Referenced documents (for credit/ debit notes/ refunds)	Synchronous	To check if the referenced documents are valid at the time of issuance and that credit/ debit note amounts are less or equal to the sum of referenced documents amounts
7.	Codes used	Synchronous	To validate that the codes within the document corresponds to official catalogues
8.	Duplicated document	Synchronous	To identify and flag documents that have been potentially issued more than once
9.	Arithmetic calculation	Synchronous	To check and verify that the numerical values within the invoice (e.g., totals, subtotals, and taxes) are mathematically accurate

Table 2.3 - List of validation types

2.4.4 Step 3 - Notification

There will be an API to allow taxpayers to receive notifications from IRBM directly or via a technology provider (if Supplier utilises a technology provider). The MyInvois System incorporates a Notification API that automatically triggers notifications to both Suppliers and Buyers upon the validation of an e-Invoice. The notifications include details about e-Invoice clearance, indicating that the e-Invoice has been successfully validated, as well as Buyer rejection requests. By leveraging the Notification API, the MyInvois System ensures that Suppliers and Buyers stay promptly informed about the validation status of e-Invoices, facilitating efficient communication, and enabling timely actions to be taken as necessary.



Figure 2.14 - e-Invoice notification workflow (API)

2.4.5 Step 4 – Sharing of e-Invoice

Upon validation of the e-Invoice, the Supplier is obliged to share the validated e-Invoice with the Buyer after embedding the validated link (provided by IRBM) in a form of QR code on the e-Invoice. The QR code can be used to validate the existence and status of the e-Invoice via MyInvois Portal.

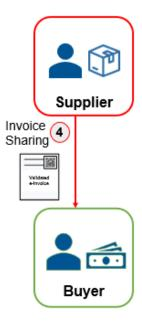


Figure 2.15 - Sharing of e-Invoice workflow (API)

2.4.6 Step 5, 6 and 7 – Rejection and Cancellation

Once the e-Invoice has been validated by IRBM, Supplier and Buyer are allowed to cancel or reject the said e-Invoice, within a stipulated time

- 1. Buyer to request rejection of the e-Invoice via API
 - a. If the e-Invoice contains errors, the Buyer is able to request a rejection of the e-Invoice within 72 hours from the time of validation via API.

- b. The rejection request in the request body of the API should specify the unique identifier of the e-Invoice and the reason for rejection, which can include incorrect invoice data in any field (e.g., SST number, business registration number, any business-related information, etc.).
- c. Upon the Buyer initiating the rejection request, a notification will be sent to the Supplier.
- d. If the Supplier is satisfied / agreeable to the reason provided, the Supplier would proceed to cancel the said e-Invoice within 72 hours from the time of validation.
- e. If the Supplier did not accept the request for rejection initiated by the Buyer (or did not proceed to cancel the said e-Invoice), no cancellation would be allowed after the 72 hours have elapsed. Any amendment thereon would require a new e-Invoice (e.g., credit note, debit note or refund note e-Invoice) to be issued.

2. Supplier to perform cancellation of e-Invoice via API

- a. If the e-Invoice contains errors or was erroneously issued, the Supplier can cancel the e-Invoice within 72 hours from the time of the validation via API where the request body of the API must contain the unique identifier of the e-Invoice.
- b. Upon cancellation, a notification will be sent to the Buyer. The Supplier would need to issue a new e-Invoice in accordance with Step 1 above, if applicable.

If the e-Invoice is not rejected or cancelled within 72 hours, no cancellation would be allowed. Any subsequent adjustments would have to be made by issuing a new e-Invoice (e.g., credit note, debit note or refund note e-Invoice).

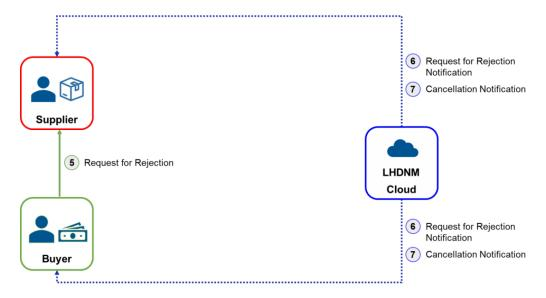


Figure 2.16 - e-Invoice rejection and cancellation workflow (API)

Example 4 (using API, Step 1 to Step 7)

Hebat Group (Buyer) obtains supplies of various fresh produce for all its hypermarket outlets directly from Fresh Food Hub (Supplier), once a week. For each sale made, Fresh Food Hub uses its own ERP system to generate and issue e-Invoices via API in XML / JSON format. Fresh Food Hub will be required to attach its digital signature on the e-Invoice to validate that the invoice originated from Fresh Food Hub. Upon validation of the e-Invoice by IRBM, Fresh Food Hub embeds a QR code which contains a validated link to the validated e-Invoice and shares it with Hebat Group.

Upon receiving the e-Invoice, Hebat Group's Finance Manager detected errors on the quantity and pricing for certain products. Within 72 hours, Hebat Group requested for a rejection of the said e-Invoice from Fresh Food Hub via MyInvois Portal or API (depending on the e-Invoice model adopted by Hebat Group) and included an explanation on the errors detected. Upon requesting for a rejection of the e-Invoice, a notification was sent by IRBM to both Fresh Food Hub and Hebat Group via API and/or e-mail. Fresh Food Hub contacted Hebat Group's Finance Manager immediately to discuss on the errors and once the errors have been verified, Fresh Food Hub reissues a revised e-Invoice (and the process of issuing e-Invoice is repeated).

2.4.7 Step 8 - Storing e-Invoices

All e-Invoices submitted via API will be stored in IRBM's database. Notwithstanding the storage of the e-Invoice, taxpayers are reminded to retain sufficient records and documentation in relation to the transaction.

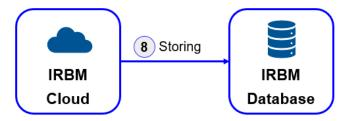


Figure 2.17 - Storing of e-Invoice workflow (API)

2.4.8 Step 9 - Reporting and Dashboards Services for Taxpayer

Through API integration, both Supplier and Buyer will have the option to request and retrieve e-Invoice, which can be seamlessly displayed on their respective systems. The API integration enables access to essential e-Invoice details such as the invoice date, amount, invoice status, and other relevant information submitted to IRBM, in the format of:

- 1. XML/JSON, either one-by-one or in package
- 2. Metadata
- 3. CSV report
- 4. PDF file

Figure 2.18 depicts the integration to enable Suppliers and Buyers to efficiently retrieve and utilise e-Invoice within their own systems, thus streamlining processes and enhancing transparency in e-Invoice management.

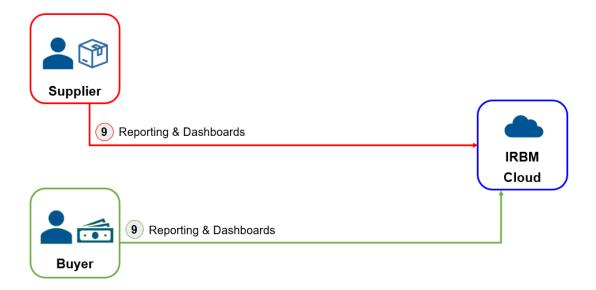


Figure 2.18 - Reporting and Dashboards workflow (API)

2.4.9 Software Development Kit

A Software Development Kit (SDK) is a collection of tools, libraries, and resources that developers use to create software applications for a specific platform or framework. SDKs provide a set of functionalities, APIs, and development guidelines, allowing developers to easily build applications that integrate with a particular platform or service. SDK covers the following topics:

- i. API Design and Implementation including structure, modules and functionalities;
- ii. Error Handling and Exceptions for troubleshooting;
- iii. Documentation regarding installation, configuration and SDK usage including code samples, use cases and best practices;

- iv. Testing and Quality Assurance of SDK functionalities and system integration;
- v. Security and compliance to data regulations.

Table 2.4 provides a comprehensive list of both testing and production environments to support technology developers in their API integration process.

No.	Environments	Description
1.	System	SIT focuses on overall integration testing of
	Integration Test	integrated components to ensure interactions and
	(SIT)	interfaces between different systems perform as
		expected
2.	Pre-production	The pre-production environment is primarily
		dedicated to testing high-load data transmission,
		simulating real-world production conditions
3.	Production	This is the live production environment where all
		master and transaction data would reside

Table 2.4 - List of Testing Environments

The following information will be included in the SDK document:

No.	Туре	Description
1.	API Method	API methods such as POST, GET, PUT and DELETE
2.	API URL	API URLs such as /invoice_submission, /invoice_details, etc.
3.	Body Structure	Input and output body structure of each API method

No.	Туре	Description
4.	Success and Error	Success and error structures along with the status codes
	EIIOI	codes
5.	Integration	A toolkit (e.g., installation guide, configuration
	Toolkit	guide, user guide) which covers various scenarios
		to guide technology developers through various
		options to integrate the e-Invoice solution of POS/
		ERP systems.

Table 2.5 - List of upcoming information in SDK documents

3.0 DATA SECURITY AND PRIVACY MONITORING BY IRBM

Mylnvois System is designed by IRBM with the necessary Network & Security monitoring tools to ensure data security and privacy. Hence, these are some of the key steps that will be taken in monitoring the e-Invoice data security and privacy:

- 1. IRBM will assess the data protection needs. Before IRBM starts monitoring and auditing the e-Invoice data security and privacy, IRBM will identify the type of data that IRBM collects, processes, stores, and shares through the MyInvois System. By having that process in place, IRBM will understand the legal and contractual obligations that apply to the data, such as data privacy laws or specific industry standards. From the data protection needs, IRBM can define the data security and privacy policies and objectives.
- Implementation of data protection controls in order to protect the e-Invoice from unauthorised access, modification, loss or disclosure. IRBM will implement appropriate technical and organisational controls. These may include encryption, authentication, access control, backup, firewall, antivirus, and logging of access.
- 3. Monitoring and auditing data protection performance and incidents. This can be done by benchmarking the performance against the objectives and industry best practices and reporting, investigating, resolving, and learning from any data breaches, errors, complaints, or violations that may affect the e-Invoice.
- 4. Based on the results of the monitoring and auditing activities, IRBM will continue to review and improve data protection practices to address any gaps, weaknesses, or opportunities for improvement in the data protection policies, controls, performance, or incidents.

4.0 ASSESSING READINESS OF E-INVOICE

To ensure that businesses are ready for the implementation of e-Invoice in the upcoming months, here are a few key steps that can be carried out to assess readiness and standardisation:

- 1. Allocate and equip personnel with the necessary capabilities to adopt and oversee the implementation of e-Invoice;
- Determine availability of data sources and structure, current IT capabilities to support system readiness and processes to comply to e-Invoice requirements and obligations; and
- 3. Review current processes in issuing transaction documents (i.e., invoice, debit note, credit note, refund).

APPENDIX 1 – LIST OF REQUIRED FIELDS FOR E-INVOICE

Appendix Table 1 sets out a list of required fields for an e-Invoice. Taxpayers are free to include additional fields, where required.

No.	Field Name	Description
Pai	rties	
1.	Supplier's Name	Name of business or individual who will be the issuer of the e-Invoice in a commercial transaction
2.	Buyer's Name	Name of recipient of the e-Invoice in a commercial transaction
Su	pplier's Details	
3.	Supplier's TIN	Supplier's (i.e., issuer's) TIN assigned by IRBM
4.	Supplier's Registration / Identification Number / Passport Number	For businesses: Business registration number For Malaysian individual: MyKad identification number For non-Malaysian individual: Passport number
5.	Supplier's SST Registration Number [Mandatory for SST- registrant]	Sales tax / service tax (SST) registration number of the Supplier *This is not applicable to Suppliers that are not SST-registered

No.	Field Name	Description
6.	Supplier's Tourism Tax Registration Number [Mandatory for tourism tax registrant]	Tourism tax registration number of the Supplier. This is only applicable to tourism tax registrant, which may consist of hotel operators and online travel operators
7.	Supplier's e-mail	E-mail address of the Supplier
8.	Supplier's Malaysia Standard Industrial Classification (MSIC) Code	5-digit numeric code that represent the Supplier's business nature and activity
9.	Supplier's Business Activity Description	Description of the Supplier's business activity
Buye	er's Details	
10.	Buyer's TIN	Buyer's TIN assigned by IRBM
11.	Buyer's Registration / Identification Number / Passport Number	For businesses: Business registration number For Malaysian individual: MyKad identification number For non-Malaysian individual: Passport number
12.	Buyer's SST Registration Number [Mandatory for SST- registrant]	SST registration number of the Buyer *This is not applicable to Buyers that are not SST-registered
13.	Buyer's e-mail	E-mail address of the Buyer

No.	Field Name	Description
Addı	ress	
14.	Supplier's Address	Address (registered, business, residential, etc.) of business or individual who will be the issuer of the e-Invoice in a commercial transaction
15.	Buyer's Address	Address (registered, business, residential, etc.) of recipient of the e-Invoice in a commercial transaction
Cont	tact number	
16.	Supplier's Contact Number	The telephone number of the Supplier (e.g., office, mobile, fax)
17.	Buyer's Contact Number	The telephone number of the Buyer (e.g., office, mobile, fax)
Invo	ice details	
18.	e-Invoice Version	Current e-Invoice version (e.g., 1.0, 2.0, etc.)
19.	e-Invoice Type	Identifies the document type (e.g., invoice, credit note, debit note, refund note, etc.)
20.	e-Invoice Code / Number	Document reference number used by Supplier for internal tracking purpose (e.g., INV12345, CN23456, DN34567)

No.	Field Name	Description
21.	Original e-Invoice Reference Number [Where applicable]	Reference number of original invoice / document that is being affected / adjusted. Applicable where a debit note, credit note or refund note e-Invoice is issued.
22.	e-Invoice Date and Time	Date and time of issuance of the e-Invoice *Note that the date must be the current date
23.	Date and Time of Validation	The actual date and time that the e-Invoice was validated
24.	Supplier's Digital Signature	An electronic signature to authenticate the e-Invoice
25.	Invoice Currency Code	Specific currency that is used to represent the monetary value stated in the e-Invoice
26.	Currency Exchange Rate [Where applicable]	Rate at which non-Malaysian currency will be converted into Malaysian Ringgit. Applicable where the billing amount is in foreign currency. *Note: Specific guidance on currency exchange rate will be issued at a later time
27.	Frequency of Billing [Optional, where applicable]	Frequency of the invoice (e.g., monthly, annually, etc.)
28.	Billing Period [Optional, where applicable]	Interval of the transaction (e.g., 1 January 2020 - 31 January 2023, July - December 2023, etc.)

No.	Field Name	Description
Unic	jue ID number	
29.	IRBM Unique Identifier Number	Reference number assigned by IRBM, representing a unique identification of the e-Invoice *Note that this will be provided by IRBM upon validation, and Supplier is required to input the Unique Identifier Number in the relevant field
Proc	lucts / services	
30.	Classification	Category of products or services being billed as a result of a commercial transaction (e.g., general expenses, medical expenses, donations, self-billed e-Invoice, etc.)
31.	Description of Product or Service	Details of products or services being billed as a result of a commercial transaction
32.	Unit Price	Price assigned to a single unit of a product or service
33.	Tax Type	Type of taxes that will be applicable (e.g., sales tax, service tax, tourism tax, withholding tax, etc.)
34.	Tax Rate	The appropriate tax rate (be it in the form of percentage (%) or prevailing specified rate) that is applicable

No.	Field Name	Description
35.	Tax Amount	The amount of tax payable
36.	Details of Tax Exemption [Mandatory if tax exemption is applicable]	Description of tax exemption applicable (e.g., Buyer's sales tax exemption certificate number, special exemption as per gazette orders, etc.)
37.	Amount Exempted from Tax [Mandatory if tax exemption is applicable]	Total amount of tax exempted for sales tax or service tax purposes
38.	Subtotal	Amount of all individual items/ services within the invoice, excluding any taxes or discounts
39.	Total Excluding Tax	Sum of amount payable exclusive of applicable taxes (e.g., sales tax, service tax)
40.	Total Including Tax	Sum of amount payable inclusive of total taxes chargeable (e.g., sales tax, service tax)
41.	Quantity [Optional, where applicable]	Number of units of a particular product or service in a commercial transaction
42.	Measurement [Optional, where applicable]	Standard unit or system used to measure the product or service
43.	Discount Rate [Optional, Where Applicable]	Percentage of deduction from the original price of a product or service
44.	Discount Amount [Optional, where applicable]	Amount deducted from the original price of a product or service

No.	Field Name	Description
Payr	ment info	
45.	Payment Mode [Optional]	Chosen mechanism through which funds are transferred from buyer to supplier (e.g., cash, cheque, bank transfer, credit card, debit card, e-Wallet/ Digital Wallet, etc.)
46.	Supplier's Bank Account Number [Optional]	The Supplier's bank account number to facilitate payment by Buyer
47.	Payment Terms [Optional]	An agreed-upon payment terms and conditions e.g., timing and method of payment
48.	Payment Amount [Optional]	Monetary value that the Buyer is required to pay in order to fulfill the financial obligation
49.	Payment Date [Optional]	Date of payment received, particularly if payment has been received in advance
50.	Payment Reference Number [Optional]	Unique identifier assigned to trace payment
51.	Bill Reference Number [Optional]	Supplier's internal billing reference number to facilitate payment from Buyer

Appendix Table 1 - List of data fields required to issue an e-Invoice

APPENDIX 2 – LIST OF MANDATORY AND OPTIONAL FIELDS UNDER ANNEXURE TO THE E-INVOICE

Additional mandatory fields to be included in Annexure to the e-Invoice Applicable to transactions where goods are shipped to a different recipient and/or address (i.e., different from the Buyer's details) 1. Shipping Recipient's Name Name of shipping recipient of the products included in the e-Invoice in a commercial transaction 2. Shipping Recipient's Address (registered, business, residential, Address etc.) of business or individual who will be the shipping recipient of the products included in the e-Invoice in a commercial transaction 3. Shipping Recipient's TIN TIN of the shipping recipient assigned by IRBM 4. Shipping Recipient's For businesses: Business registration number **Registration Number** For Malaysian individual: MyKad identification number For non-Malaysian individual: Passport number Applicable to import and export of goods 1. Reference Number of Unique identifier assigned on the Declaration Customs Form No.1, 9, etc. of Goods Imported

2.	Incoterms	A set of international trade rules that define the responsibilities of buyers and suppliers		
A	Additional optional fields to be included in Annexure to the e-Invoice Applicable to import and export of goods			
1.	Product Tariff Code [Only applicable to goods]	Harmonized System code of the goods under the relevant Sales Tax Orders		
2.	Free Trade Agreement (FTA) Information [For export only, if applicable]	Details, provisions and requirements outlined within a trade agreement between two or more countries		
3.	Authorisation Number for Certified Exporter (e.g., ATIGA number) [For export only, if applicable]	A unique identification number or code used for validation of a certified exporter by the relevant authority		
4.	Reference Number of Customs Form No.2	Unique identifier assigned on the Declaration of Goods Exported		
5.	Country of Origin	Description of origin of goods		
6.	Details of other charges	Details of additional charges, along with the amount payable		

Appendix Table 2 - List of mandatory and optional fields under Annexure

Note: The field requirements for an annex to the e-Invoice may be updated from time to time.

GLOSSARY

No.	Term	Definition
1.	API	Application Programming Interface (API) is a collection of predefined rules and protocols that facilitate communication between different applications.
2.	B2B	B2B stands for "Business-to-Business" which refers to transactions, interactions, or relationships between two or more businesses. It represents the exchange of goods, services, or information between businesses.
3.	B2C	B2C stands for "Business-to-Consumer" which describes transactions, interactions, or relationships from a business to end consumer. It refers to the process of selling products or services directly to end-users or customers for their personal use or consumption.
4.	B2G	B2G stands for "Business-to-Government" which refers to commercial transactions and interactions from businesses to government entities at various levels, such as local, state, or national governments.

No.	Term	Definition
5.	Credit Note	If a customer returns a damaged item or the suppliers intends to make adjustments due to various reasons (e.g., discount provided, incorrect amount delivered), the supplier will issue a credit note to adjust the amount owed, ensuring accurate billing. Corresponding references to the associated invoices should be clearly specified in the face of the credit note to ease reconciliation.
6.	Debit Note	It adds an amount to the originally stipulated total. For example, when a customer requests additional services or supplier incurs additional costs such as expedited shipping, this results in an increase in the overall invoice amount. Any corresponding references to the associated invoices should be clearly specified in the debit note to ease reconciliation.
7.	ERP	Enterprise Resource Planning (ERP) is a type of software system that helps organisations to automate and manage core business operations.
8.	Invoice	It contains information such as supplier's and buyer's details, item descriptions, quantities, prices, taxes, and total amounts, which recorded the transactional data arising from day-to-day business operations. This includes the purchases and receipt of services from foreign suppliers, and other examples of self-billed e-Invoice.

No.	Term	Definition
9.	MSME	Micro, Small and Medium-sized Enterprises whose revenue numbers fall below certain limits.
10.	Mylnvois Portal	Mylnvois Portal is a user-friendly web application developed by IRBM that provides taxpayers an intuitive interface to access and perform essential e-invoicing tasks.
11.	MyInvois System	Mylnvois System, developed by IRBM, is an e-invoicing system designed to streamline the exchange and management of e-Invoice in a structured electronic format between suppliers and buyers, ensuring a seamless process.
12.	QR code	Quick Response Code containing encoded data that typically includes information for a locator or reference, as well as an identifier.
13.	Refund note	When a customer has paid for a product or service and subsequently returns the product or cancels a service, they become eligible for a refund. The refund note e-Invoice acknowledges the return and specifies the refunded amount.
14.	SGML (ISO 8879)	Standard Generalized Markup Language (International Organization for Standardization 8879) is a standard for defining generalized markup languages for documents.

No.	Term	Definition
15.	SST	Sales Tax or Service Tax that is imposed pursuant to Sales Tax Act 2018 or Service Tax Act 2018 respectively. Sales Tax and Service Tax are single-stage taxes which are levied on all locally manufactured/ imported taxable goods and certain prescribed taxable services (acquired locally or imported), respectively.
16.	Validation	Refers to process of MyInvois System evaluating and verifying the submitted e-invoice to ensure that it meets the data requirements set forth by IRBM. Kindly refer to section 2.4.3 Step 2 e-Invoice Validation.
17.	XML	Extensible Markup Language (XML) is a markup language that offers a set of rules for defining and structuring data in a flexible and extensible manner.

Glossary Table 1